Hearing #4 on Competition and Consumer Protection in the 21st Century

Federal Trade Commission

Constitution Center

October 24, 2018

Welcome

We Will Be Starting Shortly

Welcome

Suzanne Munck

Federal Trade Commission

Hearings on Competition and Consumer Protection in the 21st Century An FTC Event | October 23-24, 2018 | ftc.gov/ftc-hearings | #ftchearings

3

Opening Remarks

Drew Hirshfeld

Commissioner for Patents U.S. Patent and Trademark Office

Session moderated by:

Elizabeth Gillen & John Dubiansky

Federal Trade Commission Office of Policy Planning

Understanding Patent Quality

Alan Marco

Georgia Institute of Technology School of Public Policy

What gives patents value?

- 1. Length
- 2. Breadth
- 3. Enforceability
- 4. Certainty regarding #1, #2, and #3



Patent quality

A patent is high quality if it

- 1. Adheres to the legal standards of patentability
- 2. Claims a scope that matches the inventive step
- 3. Clearly articulates #1 and #2

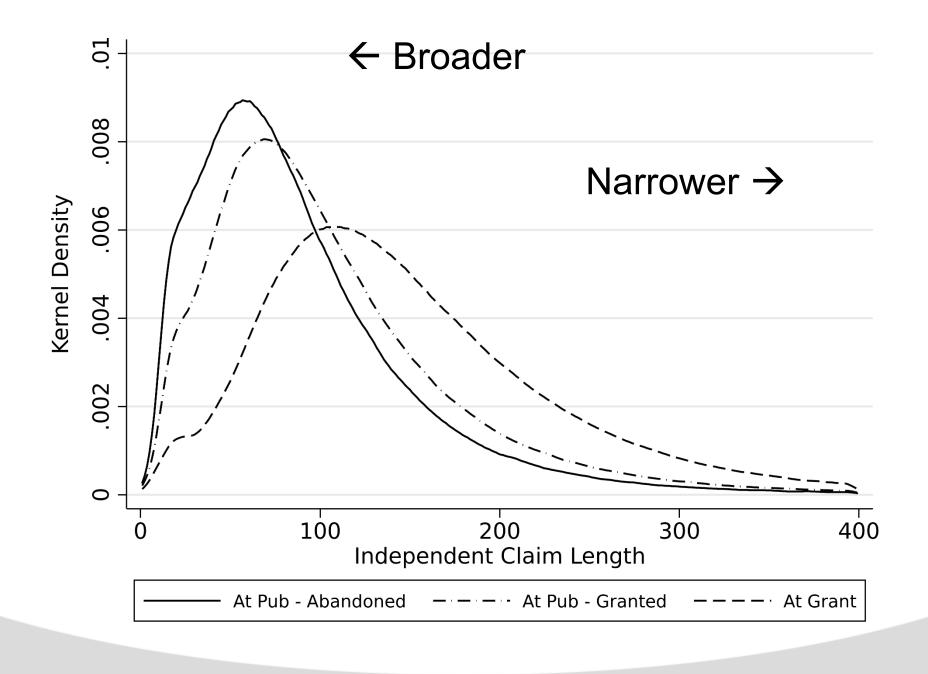


Policy levers for patent quality

- Institutional resources
- Examiner and applicant incentives
- Error correction (pre- and post-grant)
- Technology
- Statutory/institutional reforms

What about the courts?







An FTC Event | October 23-24, 2018 | ftc.gov/ftc-hearings | #ftchearings

10

Some empirical results

- Applicants respond to higher RCE fees by narrowing claims
- Examiners do higher quality examination when being considered for promotion to primary examiner
- Continuations tend to be broader than new applications, and are more frequently the subject of litigation



Hon. Scott Boalick Patent Trial and Appeal Board

Greg Reilly

Illinois Institute of Technology

Chicago-Kent College of Law

Saurabh Vishnubhakat

Texas A&M University School of Law

Melissa Wasserman University of Texas at Austin School of Law

Panel Discussion:

Hon. Scott Boalick, Drew Hirshfeld, Alan Marco, Greg Reilly, Saurabh Vishnubhakat, Melissa Wasserman

Moderators: John Dubiansky & Elizabeth Gillen

Break 10:45-11:00 am

Emerging Trends in Patent Litigation

Session moderated by:

John Dubiansky & Elizabeth Gillen

Federal Trade Commission Office of Policy Planning

Emerging Trends in Patent Litigation

Shawn Miller, Joshua Rosefelt, & Rebecca Weires Stanford University Law School

Topics

- Review the impact of
 - AIA joinder (and Alice and PTAB) on filings
 - PTAB on district court patent litigation
 - TC Heartland on venue and litigation filings



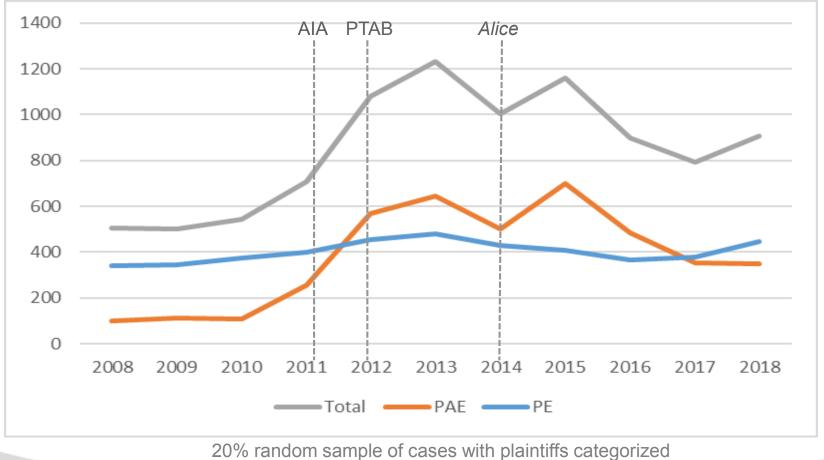
Impact of AIA Joinder (and Alice and PTAB) on Patent Litigation

- Did these reforms
 - Change the total number of lawsuits?
 - Disproportionately impact PAEs?



Did the amount of patent litigation change in the wake of recent reforms?

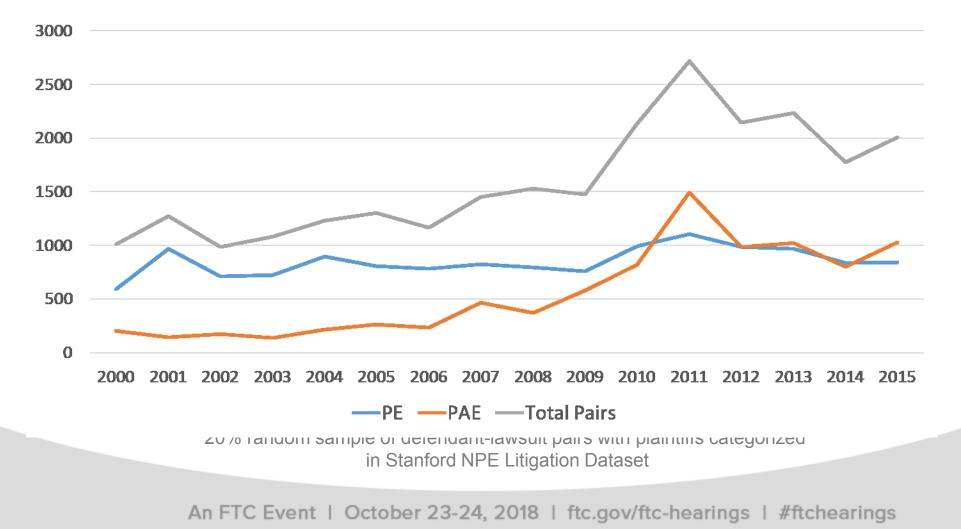
Annual Cases Filed – All, PAE and Practicing





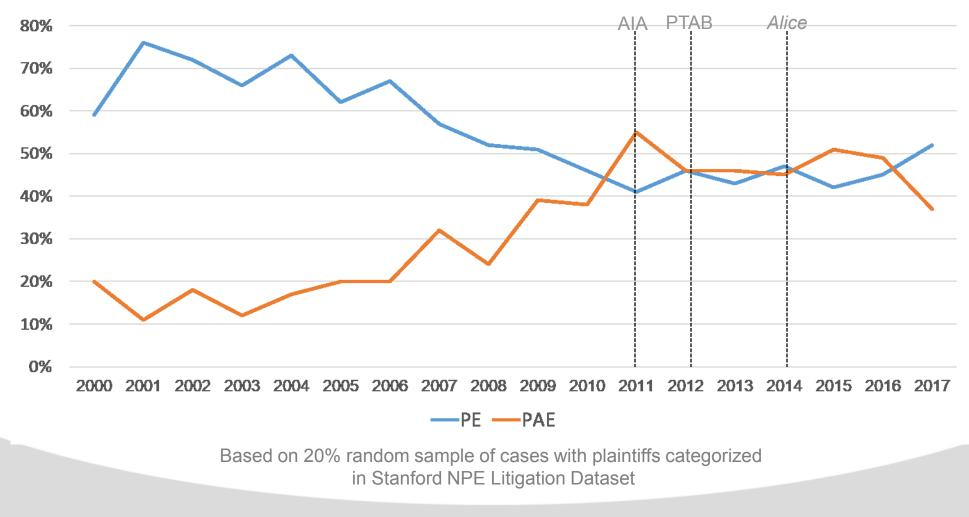
Did the amount of patent litigation change in the wake of recent reforms?

Annual Defendant-Lawsuit Pairs – All, PAE and Practicing



Has the mix of patent disputes changed in the wake of recent patent reforms?

Share of Defendant-Lawsuit Pairs – PAE and Practicing



Impact of Joinder (and Alice and PTAB) on Patent Litigation

- PAE filings dramatically increased after the joinder rule change but the number of PAE disputes had been increasing since mid-2000s
- Practicing entity litigation fairly stable throughout period of reform
- PAE litigation in decline since AIA, likely due to PTAB and Alice
- More practicing entity disputes than PAE disputes in 2017
 - First time since 2009!

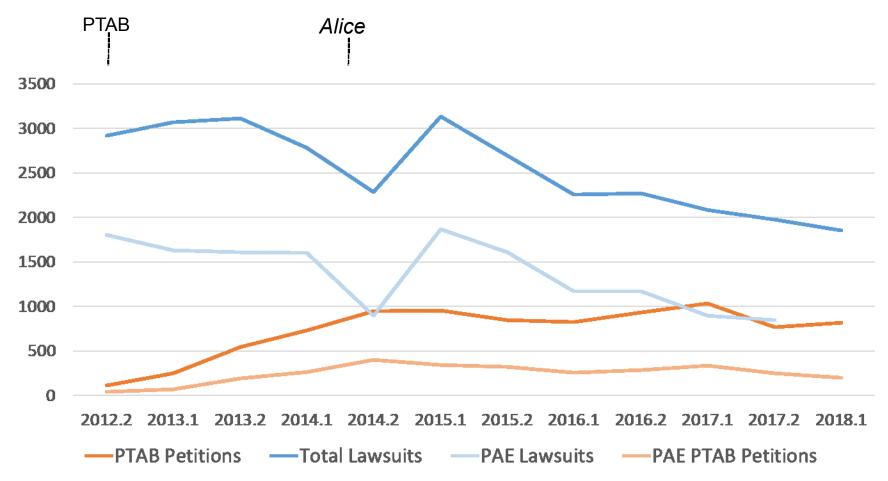


Impact of PTAB on Patent Litigation

- Did the availability of PTAB proceedings
 - Change the number of patent lawsuits?
 - Disproportionately impact PAEs?
 - Disproportionately impact ANDA disputes?

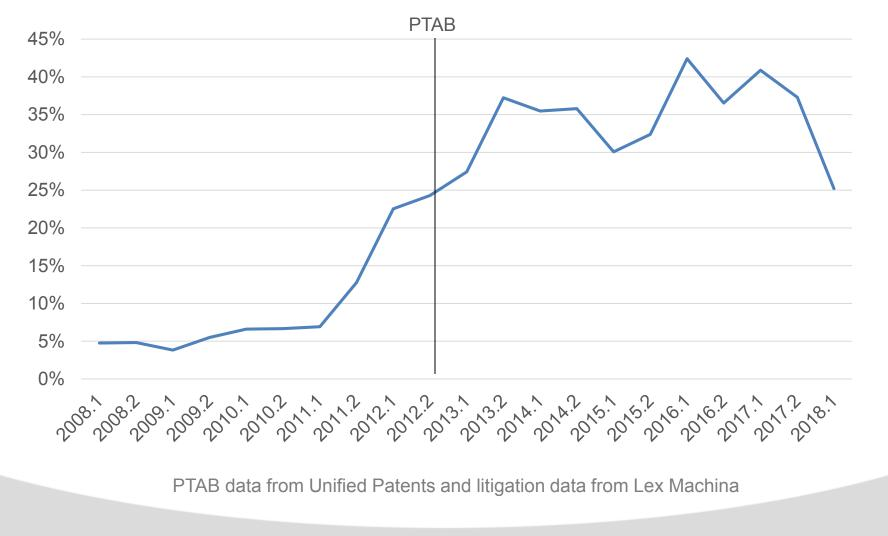


PTAB Petitions and Lawsuits Filed

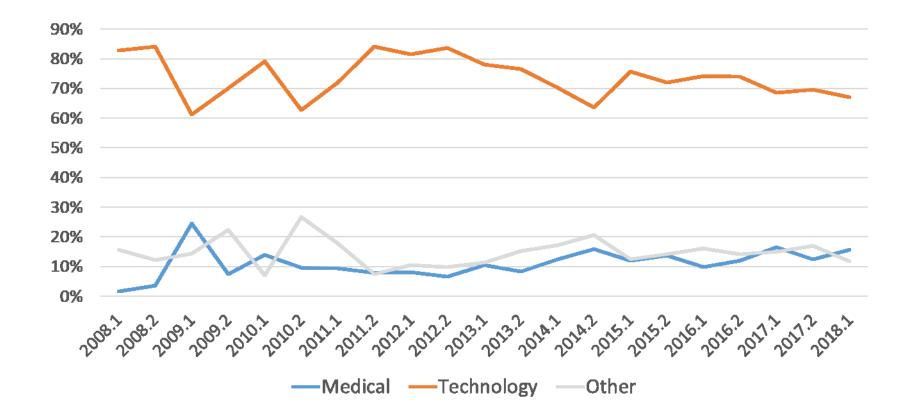


PTAB data from Unified Patents and litigation data from Lex Machina

Percent of Lawsuits Filed with PTAB-Challenged Patent

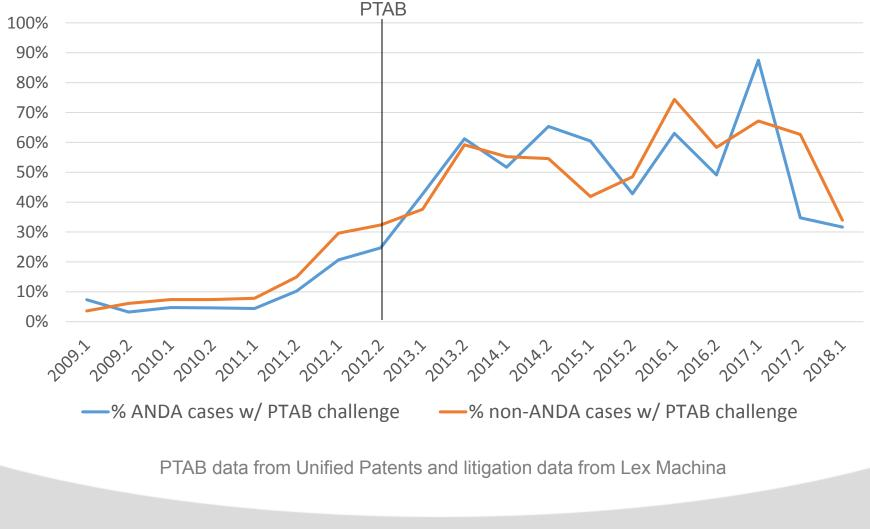


Industry Breakdown of Lawsuits with PTAB-Challenged Patents



PTAB data from Unified Patents and litigation data from Lex Machina

Percent of Suits Filed with PTAB-Challenged Patent – ANDA vs. non-ANDA



Litigation Outcomes and PTAB

	ANDA			Non-ANDA		
	Filed 2009-2010	2013-16 non-PTAB	2013-16 PTAB	Filed 2009-2010	2013-16 non-PTAB	2013-16 PTAB
Average duration (days)	576	433	531	482	246	375
Settlement rate	52%	58%	42%	71%	80%	70%
% decided on SJ	1.8%	1.3%	0.9%	3.7%	1.3%	1.2%
SJ win rate	40%	23%	40%	13%	18%	14%
% decided at trial	6.5%	4.0%	7.0%	2.2%	0.4%	0.8%
Trial win rate	72%	74%	70%	67%	72%	67%

PTAB data from Unified Patents and litigation data from Lex Machina



An FTC Event | October 23-24, 2018 | ftc.gov/ftc-hearings | #ftchearings

Impact of PTAB on Patent Litigation

- PTAB post-grant review proceedings:
 - May have dampened the number of PAE suits
 - Have been used against ANDA patents as frequently as against other patents
 - Appear to increase the duration of both ANDA and other cases
 - Do not appear to have radically altered case outcomes

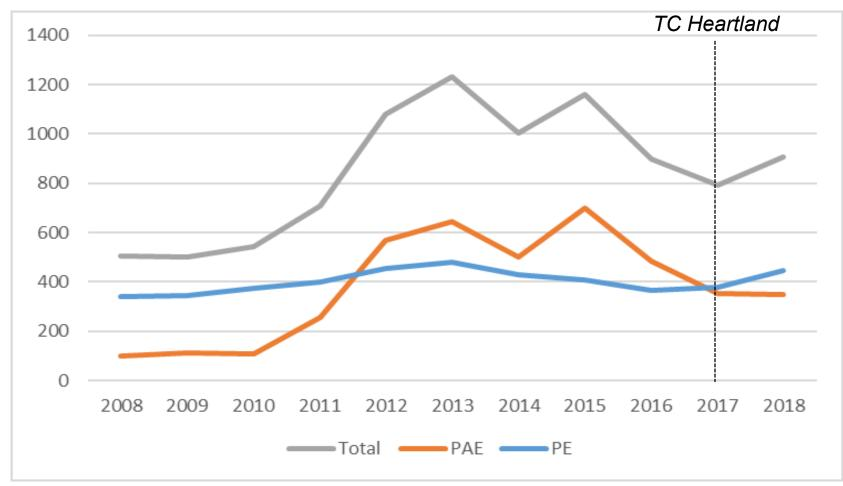


Impact of Venue on Patent Litigation

- Did the TC Heartland decision
 - Radically change where lawsuits are filed?
 - Reduce the number of lawsuits?
 - Disproportionately impact PAEs?



Annual Cases Filed – All, PAE, and Practicing



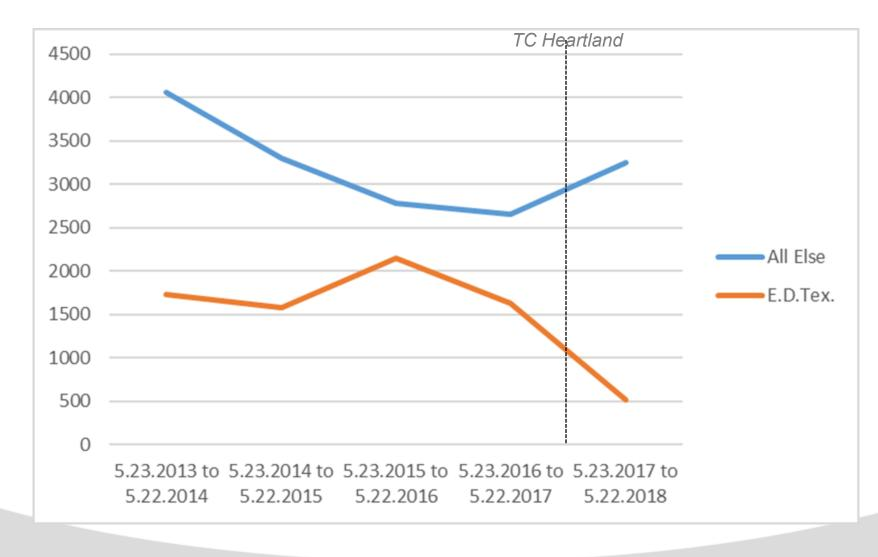
20% random sample of cases with plaintiffs categorized in Stanford NPE Litigation Dataset

Impact of TC Heartland

Court	Year Before	Year After	Δ # Cases	% Increase
E.D.Tex.	1626 (38%)	521 (13.8%)	-1105	-68%
D.Del.	521 (12%)	898 (24%)	377	72%
C.D.Cal.	265 (6.2%)	344 (9.1%)	79	30%
N.D.Cal.	128 (3.0%)	272 (7.2%)	144	113%
D.N.J.	153 (3.6%)	197 (5.2%)	44	30%
N.D.III.	206 (4.8%)	195 (5.2%)	-11	-5%
S.D.N.Y.	89 (2.1%)	113 (3.0%)	24	26%
S.D.Fla.	104 (2.4%)	71 (1.9%)	-33	-32%
D.Mass.	96 (2.2%)	72 (1.9%)	-24	-25%
W.D.Tex.	52 (1.2%)	81 (2.1%)	29	56%
S.D.Cal.	69 (1.6%)	62 (1.6%)	-7	-10%
M.D.Fla.	71 (1.7%)	59 (1.6%)	-12	-17%
N.D.Tex.	36 (0.8%)	80 (2.1%)	44	122%
N.D.Ga.	40 (0.9%)	40 (1.1%)	0	0%
Total	4283	3768	-515	-12%



Annual Lawsuits Filed – E.D. Tex. v. All Others



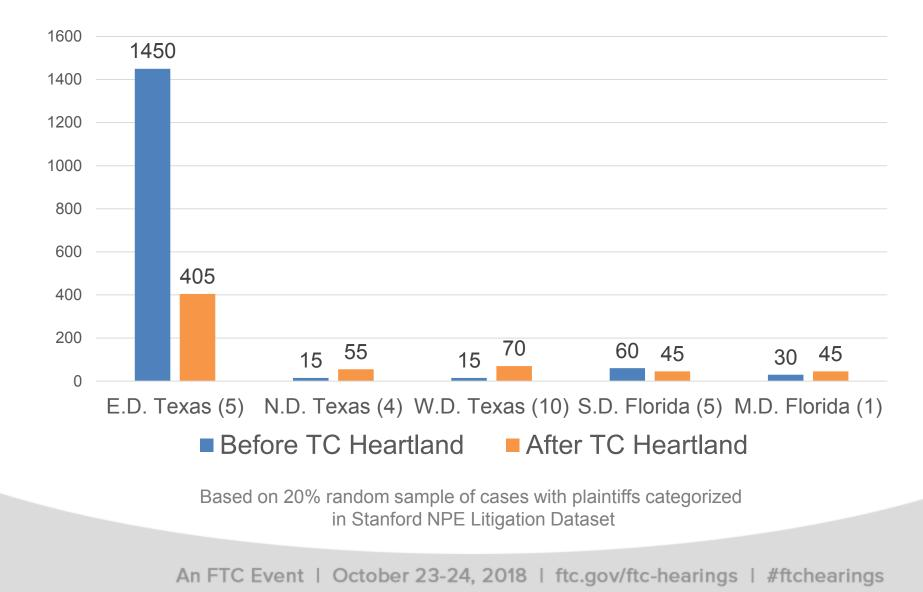
An FTC Event | October 23-24, 2018 | ftc.gov/ftc-hearings | #ftchearings

Impact of TC Heartland – PAE vs. Practicing

Court	Group	Before	After
All	Practicing	42.0% (353)	50.0% (368)
	PAE		44.7% (329)
E.D. Tex.	Practicing	5.7% (18)	16.0% (17)
	PAE	91.8% (290)	76.4% (81)
D.Del.	Practicing	60.0% (45)	46.7% (79)
	PAE	38.7% (29)	50.3% (85)
N.D. Cal.	Practicing	43.5% (10)	51.3% (20)
	PAE		46.2% (18)
C.D. Cal.	Practicing	52.8% (28)	73.6% (53)
	PAE	32.1% (17)	22.2% (16)
N.D. III.	Practicing	26.2% (11)	36.7% (11)
	PAE	66.7% (28)	53.3% (16)

20% random sample of cases with plaintiffs categorized in Stanford NPE Litigation Dataset

PAE Shift to Neighboring Districts?



Impact of Venue on Patent Litigation

- TC Heartland:
 - Dramatically decreased filings in the Eastern District of Texas
 - Shifted PAE cases, with largest gain in Delaware
 - May not have impacted the number of lawsuits filed



Flight from Quantity... Flight to Quality?: An Analysis of Patent Applications and Complaints Following Patent Reform

Colleen Chien

Santa Clara University School of Law

The Team



An FTC Event | October 23-24, 2018 | ftc.gov/ftc-hearings | #ftchearings

With Major Thanks to

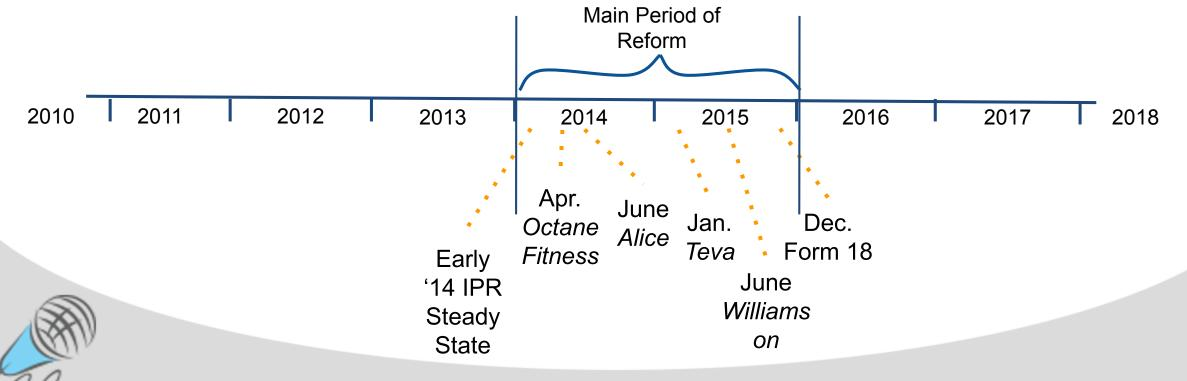


Bill Sundstrom, Ben Dugan, Rocky Berndsen, Peter Glaser, Willian Gvoth, the Lex Machina Helpdesk



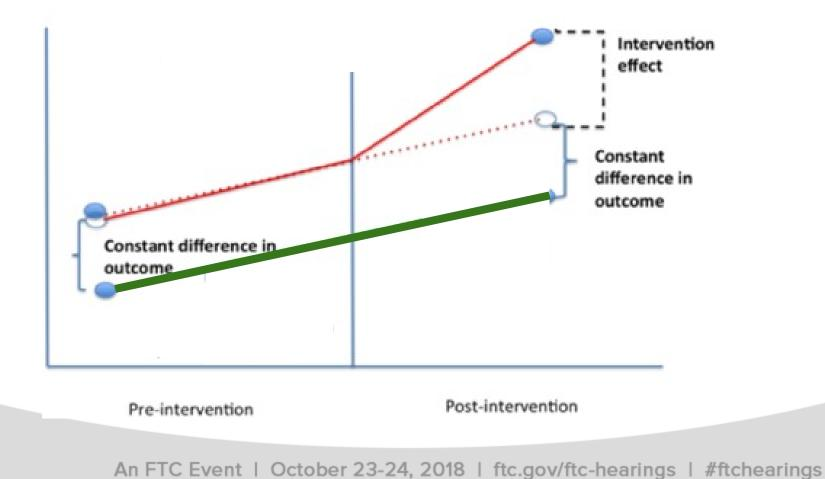
Study Motivation

Policymakers have enacted changes to the patent system that were intended to decrease abusive litigation and increase the quality of patents and assertions. Have they worked, based on looking at complaints and applications pre-and post-change?



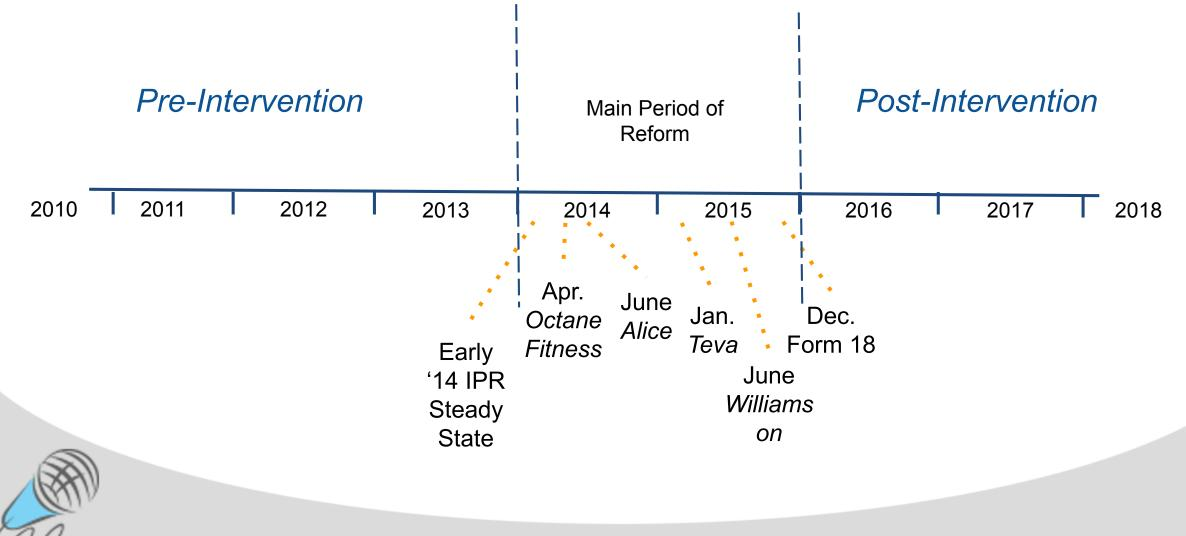
Methodology – Overview

Look for differences pre and post-reform among groups targeted and not targeted by reform using "Diff in Diff" approach





Methodology - Pre and Post Periods



Methodology - Control

The reforms targeted abusive litigation by NPEs based on software patents so we compared "treated" and "untreated" as follows:

- Tech control: Pure Software v. Non Pure SW or Chemistry
- Plaintiff control: "High Impact Patent Asserter" (HIPA = 10+ assertions of the patent) v. Non-HIPA; PAE v.
 Non-PAE NPE v. OpCo



Methodology - Traits

Complaints

- Presence of claim charts
- Presence of specific product details like screenshots, accused product descriptions

Patent Applications

- Total words
- Unique words in claim 1

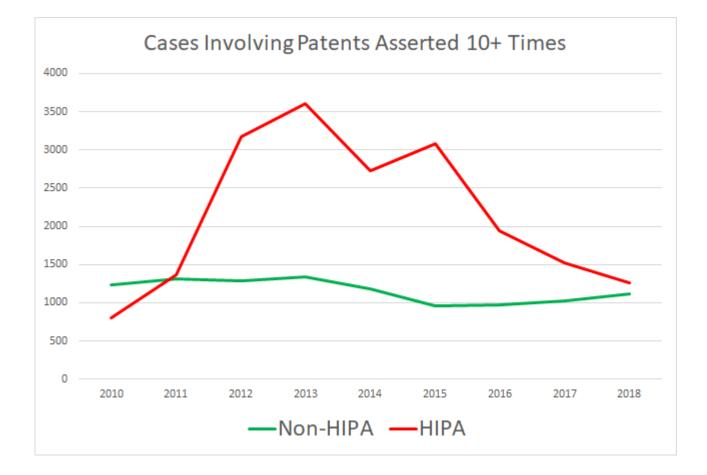
machine coded except for hand-coding of product details within complaints



Has there been a flight from quantity?

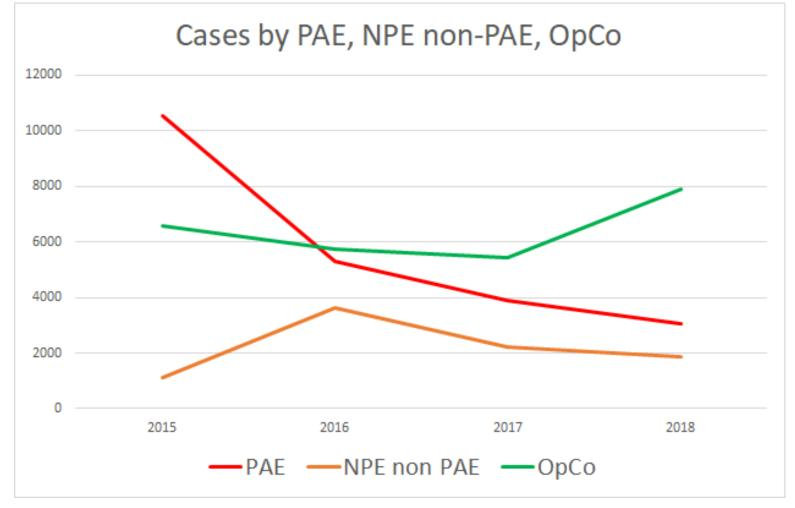


R1: Cases Involving High Impact Patents (Asserted 10+ Times) are Down





R2: Cases by NPEs of all kind are down



Has there been a flight to quality?



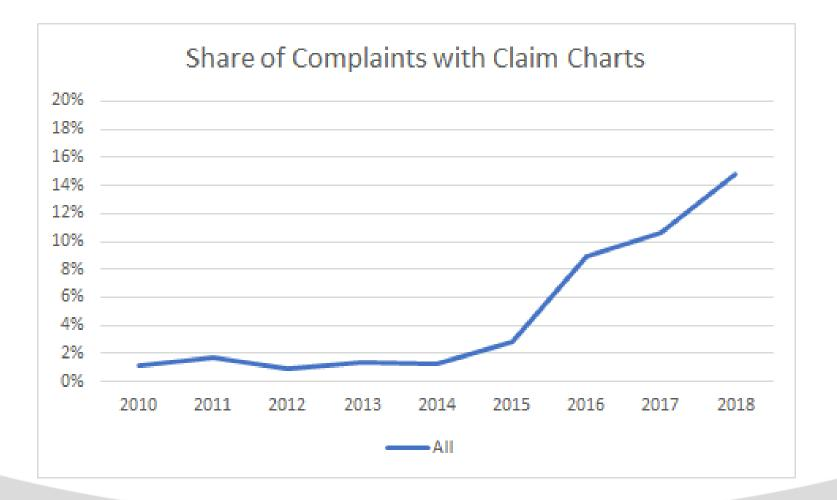
Has there been a flight to quality? - Complaints



R3: Complaints are Longer



R4: Claim Charts are 14x More Common Than Before





R5: Product Details Are More Common

Case 2:17-cv-07307 Document 1-2 Filed 09/20/17 Page 1 of 10 PageID: 17

EXHIBIT B U.S. Patent No. 6,330,549 Claim Chart

Claim: 1	PRUDENTIAL FINANCIAL WEBSITE	
A method for protecting a computer program from unauthorized use independently of any methodology for distributing the computer program to prospective users, the computer program including an embedded protective code, the method comprising the steps of:	The Defendant utilizes a method to protect a computer program (e.g. Prudential Financial's web-based application) from unauthorized use independently of any methodology for distributing the computer program to prospective users, the computer program including an embedded protective code (e.g. the Prudential Financial Web Application is secured by embedded code requiring a HTTPS connection using TLS 1.2). The RSA, Diffie-Hellman, and Hashed-based message authentication code mentioned below are cryptographic functions required by TLS 1.2.	

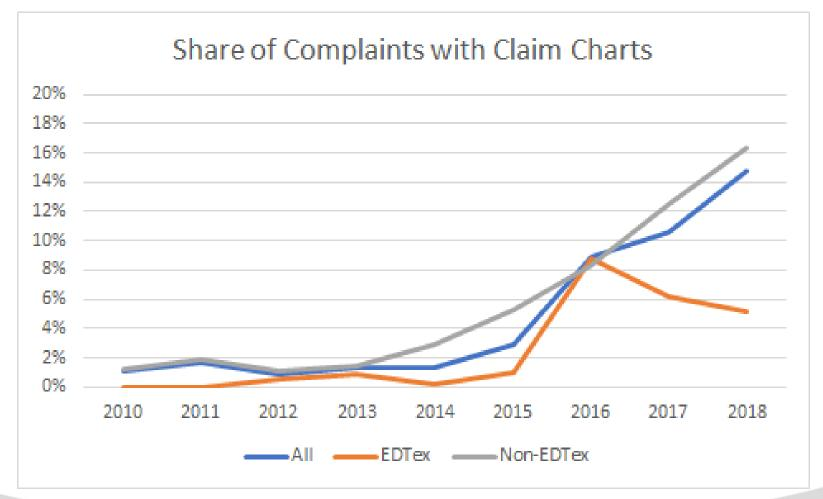
Case 1:17-cv-01810-UNA Document 1 Filed 12/15/17 Page 5 of 9 PageID #: 5



(Source: https://pokemongo.nianticlabs.com/en (last visited Dec. 12, 2017)).

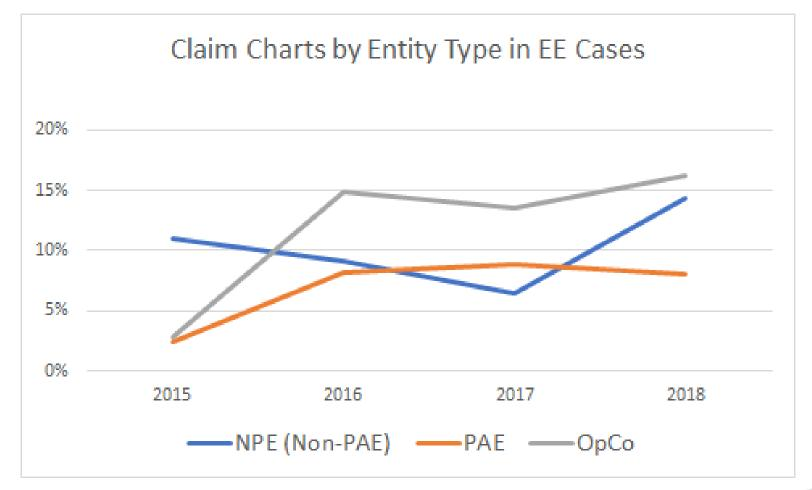
19. Regarding claim element [1d]: As mentioned above, users of Pokémon Go navigate geographic areas during gameplay. As they do, the Pokémon Go video game application continues to receive position indicators indicating the user's current physical location.

R6: Claim Charts are Much More Common but Not as Much in ED Tex





R7: Claim Charts are Much More Common but Not as Much by PAEs

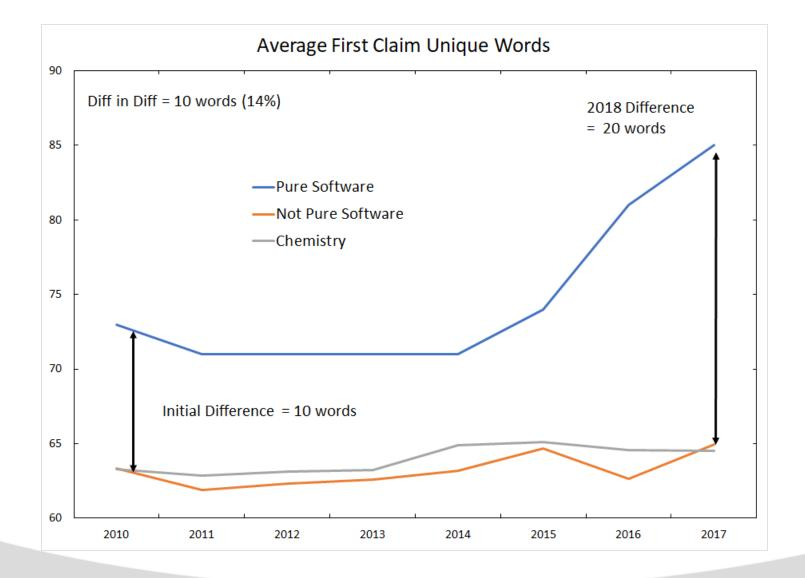




Has there been a flight to quality? - Patent Applications

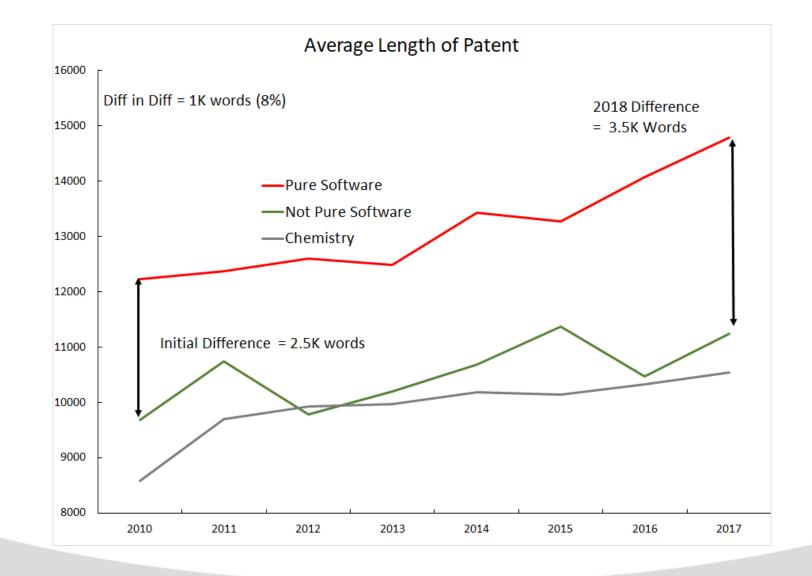


R3: S/W Claims Are Becoming Narrower





R4:S/W Specifications Are Longer





In Sum

Fewer Scale (10+), PAE, Non-PAE NPE Assertions More Detail in Complaints More Unique Words in Patent Claims and More Detail in Specs







Methodology - sample sizes and sources

We used full populations or (randomized) sample sizes that would estimate the expected proportion of the trait with 5% absolute precision and 95% confidence (N>385) unless otherwise noted.

Population	Metric	N and Technique/Technology used	
Complaints	Claim Charts	All complaints over time (PACER) obtained from Lex Machina	
Complaints	Accused Product Descriptions, Length	~523 (Handcoding for screen-shot and non-screen-shot product names, recitation of elements, links, screenshots), complaints obtained from Lex Machina	
		Analysis by Peter Glaser, Will Gvoth, Rocky Berndsen and team based on technology first described in Dec 2017 IP Watchdog Article	



Methodology - sample identification

We identified tech groupings via validated AU mapping (see <u>Chien and Wu</u>, 2018, WIPO Shmoch), used plaintiff codings of Unified Patents (supplemented by "high-impact patent" HIP = more than 10 assertions from 2010-present analysis for missing data)

Population	AU Definition (use for complaints and WC analyses)	CPC Definition (used in 101 analysis)
"Pure Software" Patents and Apps/Complaints	362X, 368X, 369X, 3661, 3664	H04L, H04J, G06T, excluding H04W
Chemistry Patents and Apps/Complaints	TC17XX	B01B, B01D, B01F, B01J, B01L
Non-Pure S/W Patents/Complaints	Random Sample minus Software	



John Golden University of Texas at Austin School of Law

Hearings on Competition and Consumer Protection in the 21st Century An FTC Event | October 23-24, 2018 | ftc.gov/ftc-hearings | #ftchearings

65

David Schwartz

Northwestern University

Pritzker School of Law

Hearings on Competition and Consumer Protection in the 21st Century An FTC Event | October 23-24, 2018 | ftc.gov/ftc-hearings | #ftchearings

66

Neel Sukhatme

Georgetown University Law Center

Panel Discussion:

Shawn Miller, Colleen Chien, John Golden, David Schwartz, Neel Sukhatme

Moderators: John Dubiansky & Elizabeth Gillen

Lunch Break 12:30-1:30 pm

Industry Perspectives on Innovation and IP Policy

Session moderated by:

Suzanne Munck & John Dubiansky

Federal Trade Commission Office of Policy Planning

Industry Perspectives on Innovation and IP Policy

The Overpatenting Problem in the Pharmaceutical Sector

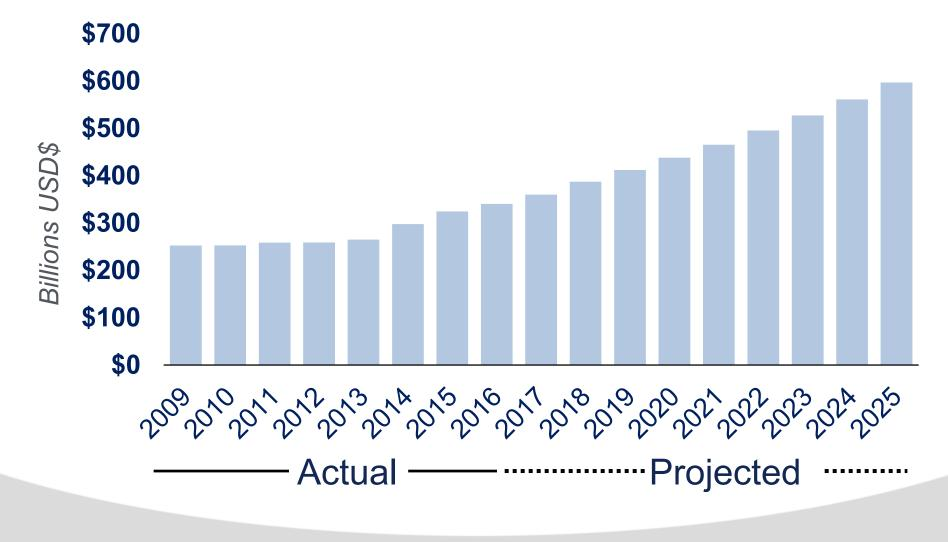
Tahir Amin

Initiative for Medicines, Access & Knowledge (I-MAK)

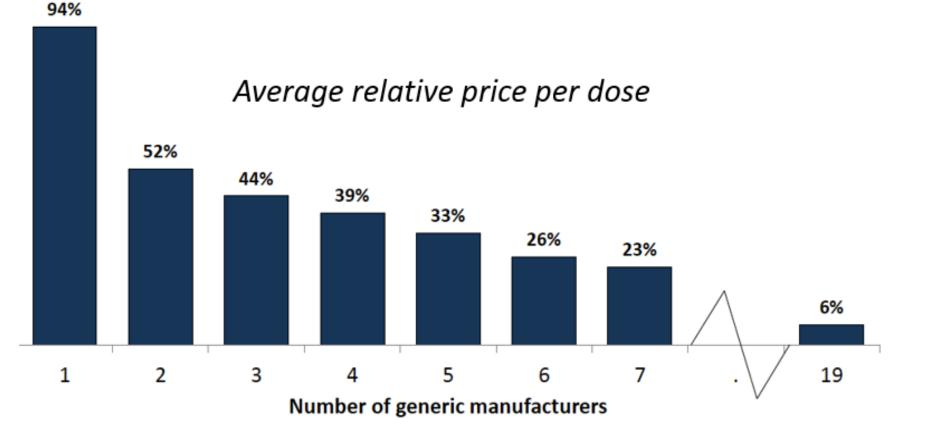
The Problem



Total prescription drug spending in the U.S. is set to double from 2015-2025



Real price reductions occur when the market has multiple competitors



Source: MedPAC, based on FDA analysis of retail sales data from IMS Health, IMS National Sales Perspective, 1999-2004, extracted



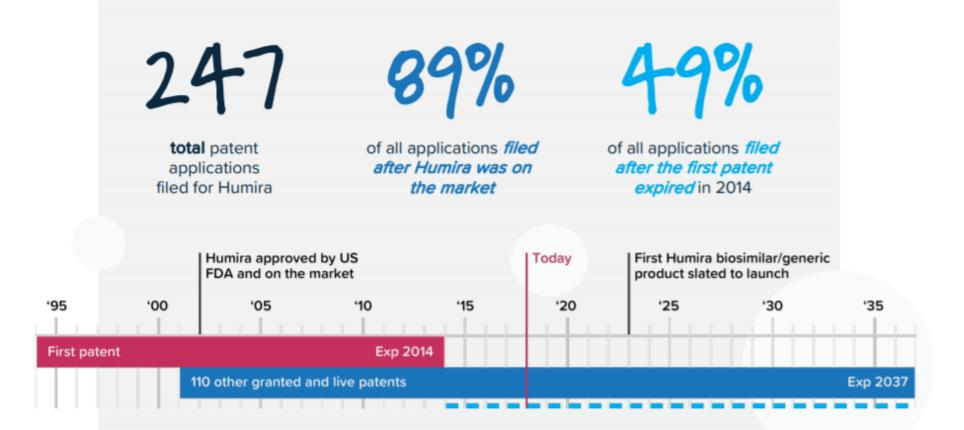
An FTC Event | October 23-24, 2018 | ftc.gov/ftc-hearings | #ftchearings

The Averages:

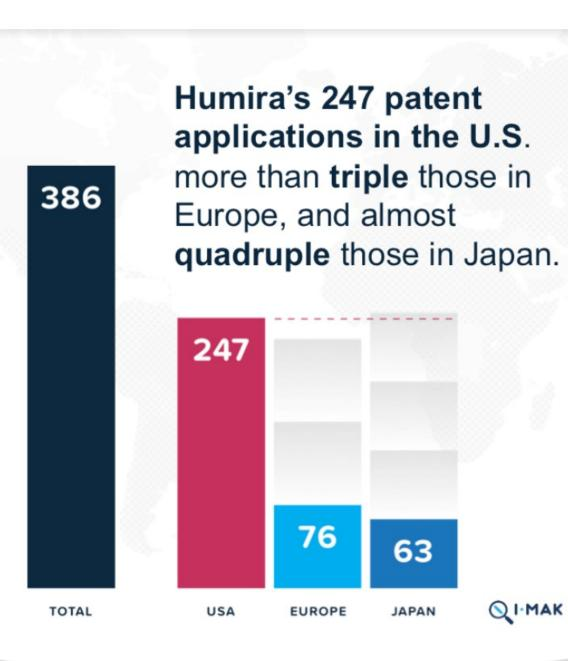
- There are 125 patent applications filed and 71 granted patents per drug
- Prices have increased by 68% since 2012 (except one drug which decreased in price)
- **38 years** of attempted patent protection blocking competition
- These top grossing drugs have already been on the market for 15 years
- Over 50% of the top twelve drugs in the U.S have more than 100 attempted patents per drug

	4	Biogen/Genent		3 REVLIM	ID		
CONDITION(S) TREATED	Arthritis	CONDITION(S) TREATED	Cancer	CONDITION(S) TREATED	Multiple Myeloma	CONDITION(S) TREATED	Arthritis
NUMBER OF PATENT	247	NUMBER OF PATEN APPLICATIONS	″ 204	NUMBER OF PATENT APPLICATIONS	106	NUMBER OF PATENT APPLICATIONS	57
PRICE CHANGE SINCE 2012	+144%	PRICE CHANGE SINCE 2012	+25%	PRICE CHANGE SINCE 2012	+ 79 %	PRICE CHANGE SINCE 2012	+155%
YEARS BLOCKING COMPETITION	39	YEARS BLOCKING COMPETITION	47	YEARS BLOCKING COMPETITION	40	YEARS BLOCKING COMPETITION	39
ON THE U.S. MARKET SINCE	2002	ON THE U.S. MARKET SINCE	1997	ON THE U.S. MARKET SINCE	2005	ON THE U.S. MARKET SINCE	1998
Roche/Genentech		6 ELIQUI	s	7 REMICA		8 AVASTI	N
CONDITION(S) TREATED	Cancer	CONDITION(5) TREATED	Stroke/ Embolism	CONDITION(5) TREATED	Arthritis	CONDITION(S) TREATED	Cance
NUMBER OF PATENT APPLICATIONS	186	NUMBER OF PATEN APPLICATIONS	" 48	NUMBER OF PATENT	123	NUMBER OF PATENT APPLICATIONS	219
PRICE CHANGE SINCE 2012	- 58 %	PRICE CHANGE SINCE 2012	+69%	PRICE CHANGE SINCE 2012	+18%	PRICE CHANGE SINCE 2012	+16%
YEARS BLOCKING COMPETITION	48	YEARS BLOCKING COMPETITION	34	YEARS BLOCKING COMPETITION	32	YEARS BLOCKING COMPETITION	43
ON THE U.S. MARKET SINCE	1998	ON THE U.S. MARKET SINCE	2012	ON THE U.S. MARKET SINCE	1998	ON THE U.S. MARKET SINCE	2004
Johnson&Johnso		Bayer/Regenero	'n		5	12 LYRICA	
CONDITION(S) TREATED	Blood Clots	CONDITION(5) TREATED	Macular Degeneration	CONDITION(5) TREATED	Diabetes	CONDITION(5) TREATED	Pair
NUMBER OF PATENT APPLICATIONS	49	NUMBER OF PATEN APPLICATIONS	67	NUMBER OF PATENT	74	NUMBER OF PATENT	118
PRICE CHANGE SINCE 2012	+87%	PRICE CHANGE SINCE 2012	+ 6 %	PRICE CHANGE SINCE 2012	+114%	PRICE CHANGE SINCE 2012	+163%
YEARS BLOCKING COMPETITION	31	YEARS BLOCKING COMPETITION	34	YEARS BLOCKING COMPETITION	37	YEARS BLOCKING COMPETITION	32
ON THE U.S.	2011	ON THE U.S.	2018	ON THE U.S.	2000	ON THE U.S.	2004











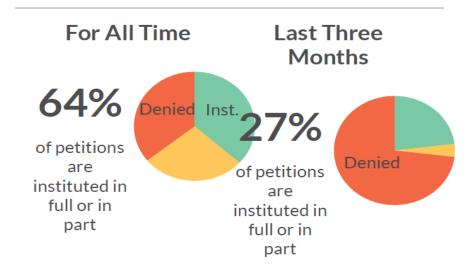
AIA and the Impact of the PTAB



Impact of the PTAB



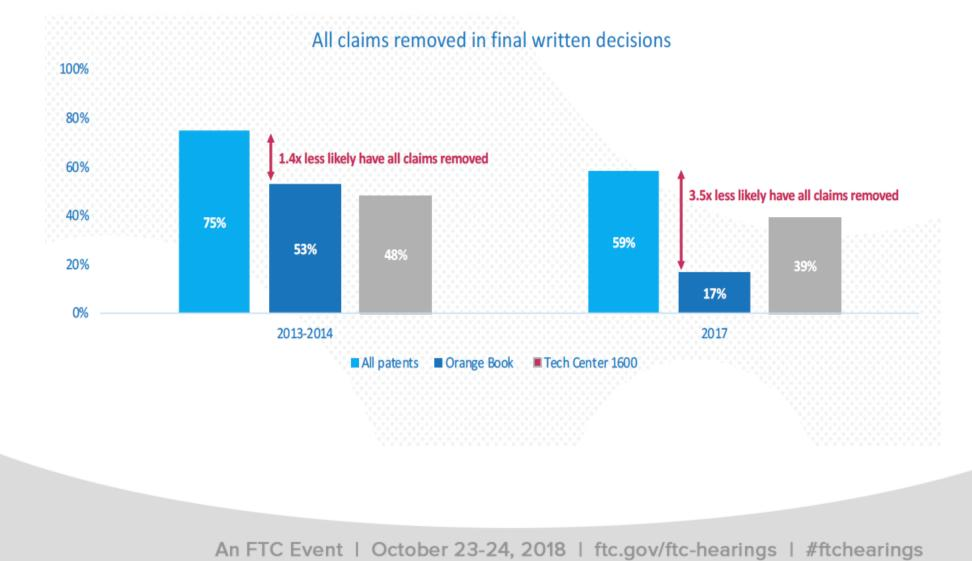
petition institution analyzed for Inter Partes Reviews, Only Orange Book Patents and Cases from Feb 1, 2012 to Aug 14, 2018



Source: Docket Alarm, Inc



Orange book patents increasingly <u>less</u> likely to have all claims removed in written decisions



80

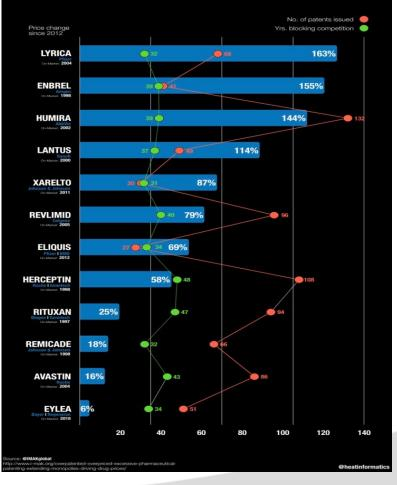
The Need for Reform



The epidemic of overpatenting

- Raise the bar for the "inventiveness" standard for patents
- Eliminate continuation applications at the USPTO

OverPatented, Exposing the drug patent **OverPriced** and pricing problem.





Public participation in the patent system

- Maintain and improve the existing IPR system
- Create a pre-grant opposition system similar to the one used for trademarks



Unmerited patents listed in the Orange Book and patent transparency for biologics

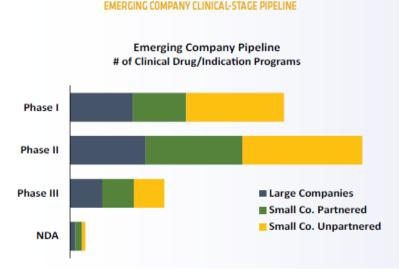
- Update existing legislation which allows the removal of a patent from the Orange Book if it is invalidated using the Post Grant Review (PGR) or IPR processes
- Improve the quality and transparency of the Orange Book
- Reform the "patent dance" for biologics by requiring patent transparency



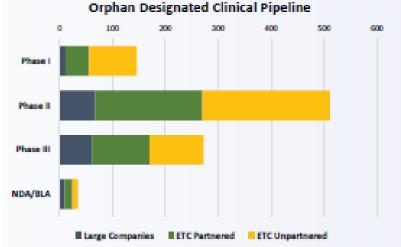
Hans Sauer

Biotechnology Innovation Organization

Innovation in the biomedical industry

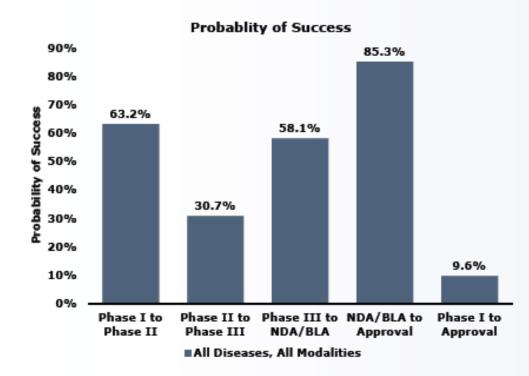


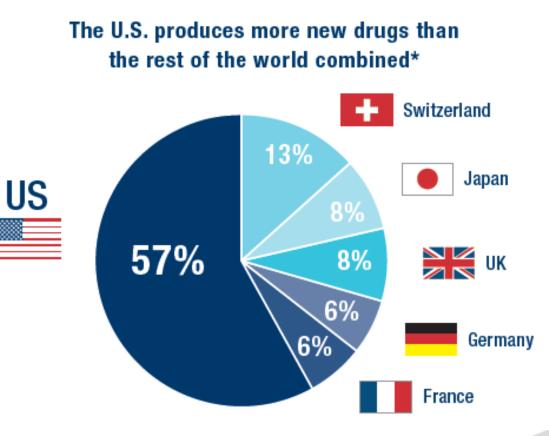
- Emerging biotech companies hold 71% of the global clinical development pipeline
- Most programs are early-stage (phase I + II)
- 43% of clinical programs are partnered with large companies



• The contribution of emerging biotech companies to the rare disease clinical pipeline is even greater

Innovation in the biomedical industry 2







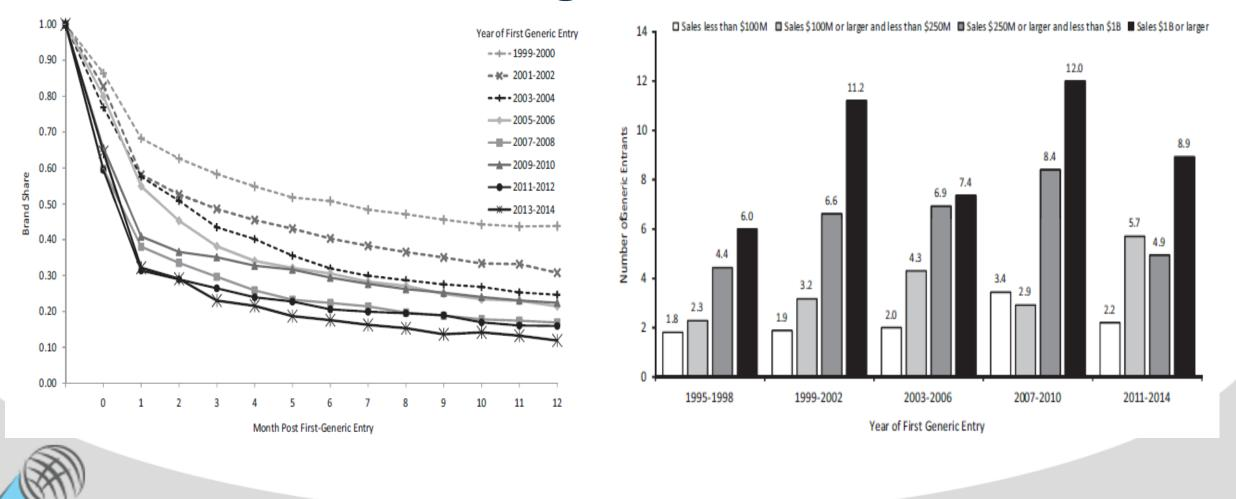
An FTC Event | October 23-24, 2018 | ftc.gov/ftc-hearings | #ftchearings

Innovation in the biomedical industry 3

- Small company participation
- Robust industrial infrastructure of large, established companies
- Availability of private capital
- Robust legal framework for licensing and tech transfer
- Generous public funding for basic biomedical research
- Drug development infrastructure (clinical centers etc.)
- Highly IP-dependent

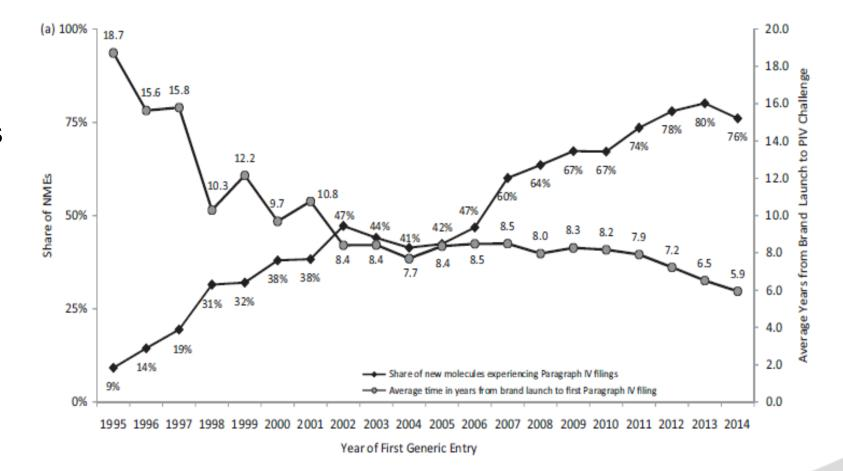


Robust generic entry, faster market share gains



Earlier and more frequent generic challenges

 Generic companies challenge patents more often, and earlier



Data from Grabowski et al. J. Med. Econ. (2016)



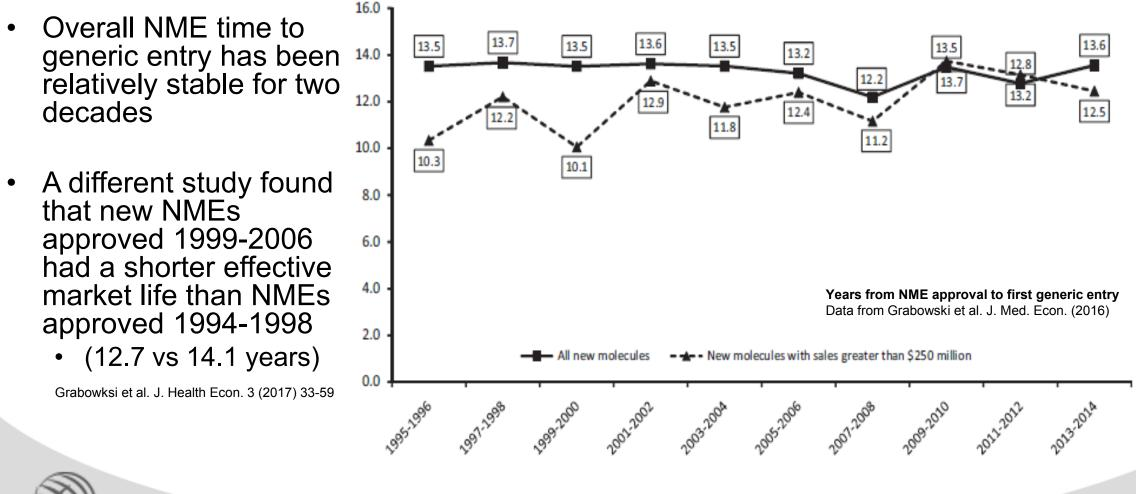
Effective Market Exclusivity

- Effective market exclusivity of top-selling drugs that experienced first generic competition 2000-2012:
 - All agents: 12.5 years
 - NMEs: 13.8 years
 - First in class: 14.5 years
 - Addition to class 12.9 years
 - Non-NMEs (new formulations): 10 years
 - Priority review: 14.5 years
 - Standard review: 12 years
 - Special designation (orphan, fast track, accel. appr.): 14.8 years

Data from Wang et al., JAMA Internal Med 175 (2015) 635



Time to generic entry





Some relevant IP developments

- Patent-eligible subject matter; double patenting
 - ("after the fact" changes in substantive law)
- Indirect and divided infringement
- Second medical uses
- PTAB
 - Parallel or re-adjudication of patents under different standards; joinder; time-barred petitioners; unclear estoppel
- Patent exhaustion



Matthew Schruers

Computer and Communications Industry Association

Barbara Fiacco

American Intellectual Property Law Association

International IP Index

Patrick Kilbride

U.S. Chamber of Commerce

Purpose of an IP Index

- IP Strength: If we can't measure it, we can't improve it.
- Fills significant gaps in understanding of global IP policy
- Provides an **objective metric** covering all forms of intellectual property
- Establishes a basis for like-to-like comparisons among markets
- Enables a **bird's-eye view** of the global IP landscape

View the full report at www.uschamber.com/IPindex



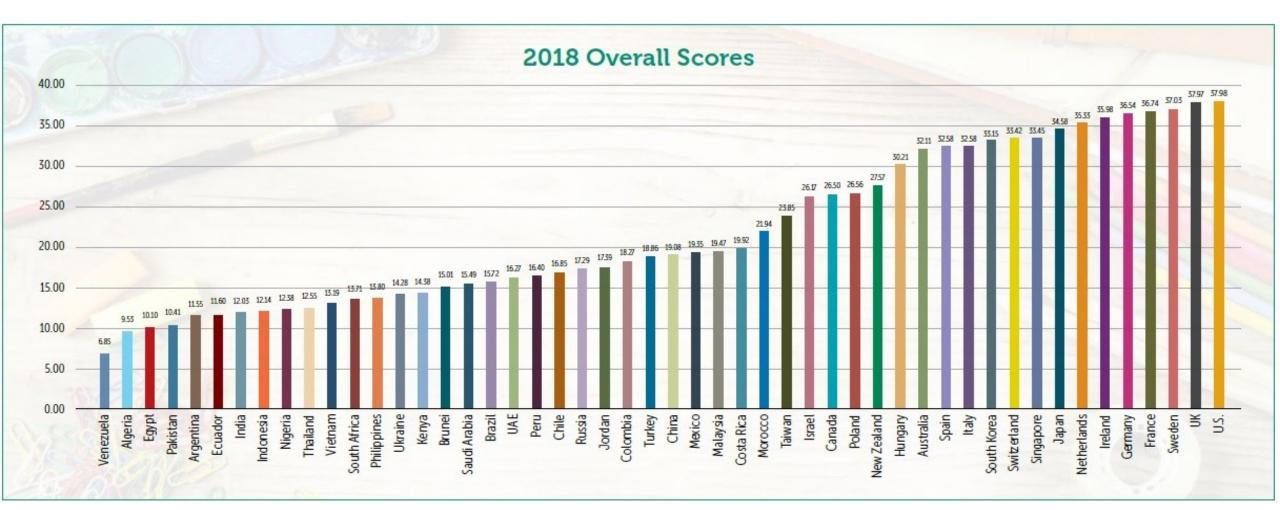
Categories (8)

- 1. Patents, Related Rights, Limitations
- 2. Copyrights, Related Rights, Limitations
- 3. Trademarks, Related Rights, Limitations
- 4. Trade Secrets and Related Rights
- 5. Commercialization of IP Assets
- 6. Enforcement
- 7. Systemic Efficiency
- 8. Membership and Ratification of International Treaties

View the full report at www.uschamber.com/IPindex

Components:

- Basic protection of the right
- Scope of eligibility
- Definition of the right
- Rule of law and enforcement

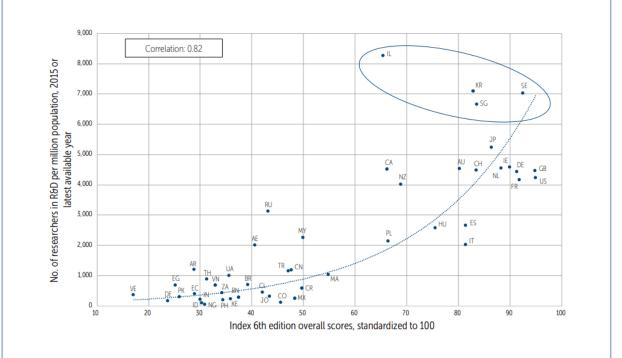




An FTC Event | October 23-24, 2018 | ftc.gov/ftc-hearings | #ftchearings

IP and Innovation

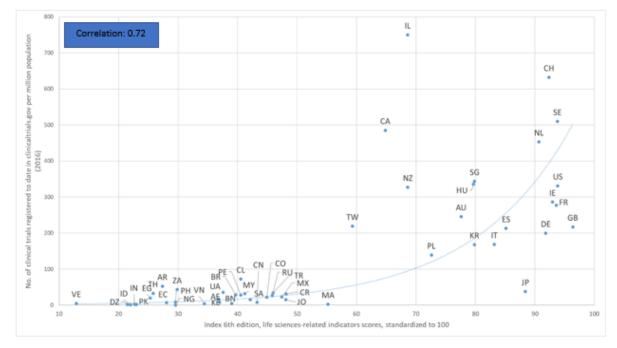
The Stronger the IP Environment, the Higher the Number of Researchers Association between Index scores and the number of researchers in R&D



Sources: The World Bank; GIPC (2018) Note: Data are not available for Peru, Saudi Arabia, and Taiwan.

IP and Access

Clinical Trial Activity Gravitates toward Robust IP Environments Association between the Index, life sciences–related indicators scores, and number of clinical trials per million population¹³



Sources: clinicaltrials.gov; World Bank; GIPC (2018)

View the full report at www.uschamber.com/IPindex

Panel Discussion:

Tahir Amin, Patrick Kilbride, Barbara Fiacco, Hans Sauer, Matthew Schruers

Moderators: Suzanne Munck & John Dubiansky

Break 3:00-3:15 pm

Hearings on Competition and Consumer Protection in the 21st Century An FTC Event | October 23-24, 2018 | ftc.gov/ftc-hearings | #ftchearings

102

Economic Perspectives on Innovation and IP Policy

Session moderated by:

Jay Ezrielev & Julie Carlson

Federal Trade Commission Office of Chairman Simons & Bureau of Economics

Economic Perspectives on Innovation and IP Policy

Five Not So Easy Pieces to Make Antitrust Work for Innovation

Richard J. Gilbert

University of California, Berkeley Department of Economics

Five Not So Easy Pieces to Make Antitrust Work for Innovation

- 1. Economic Theory and Empirical Evidence
- 2. Overcoming Antitrust's Obsession with Market Definition
- 3. Standard of Proof
- 4. Treatment of Efficiencies and Appropriability
- 5. Finding Effective Remedies



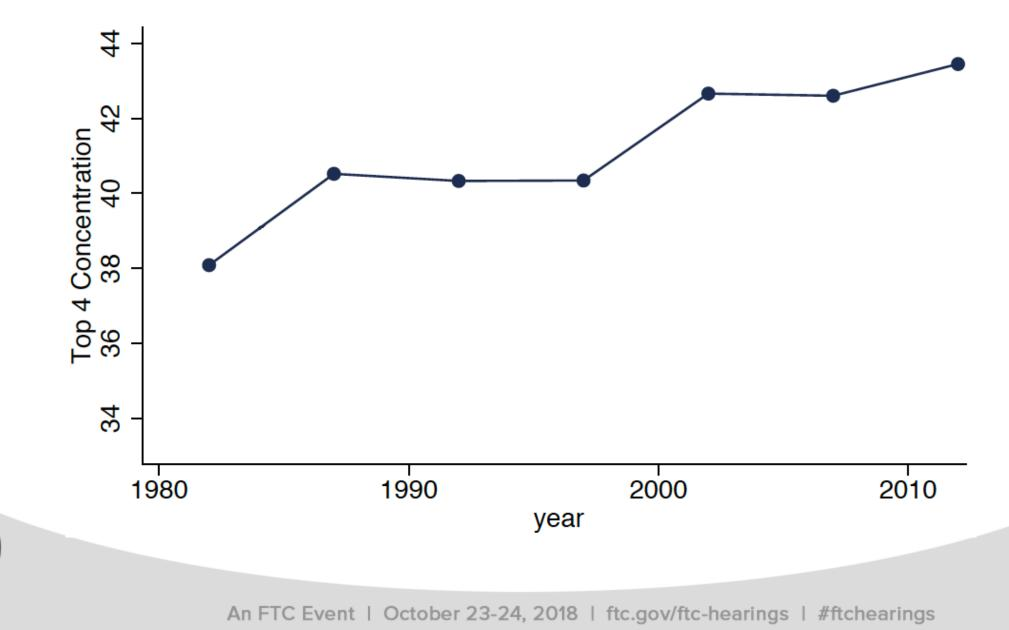
Economic Perspectives on Innovation and IP Policy

Invention & Diffusion

James Bessen

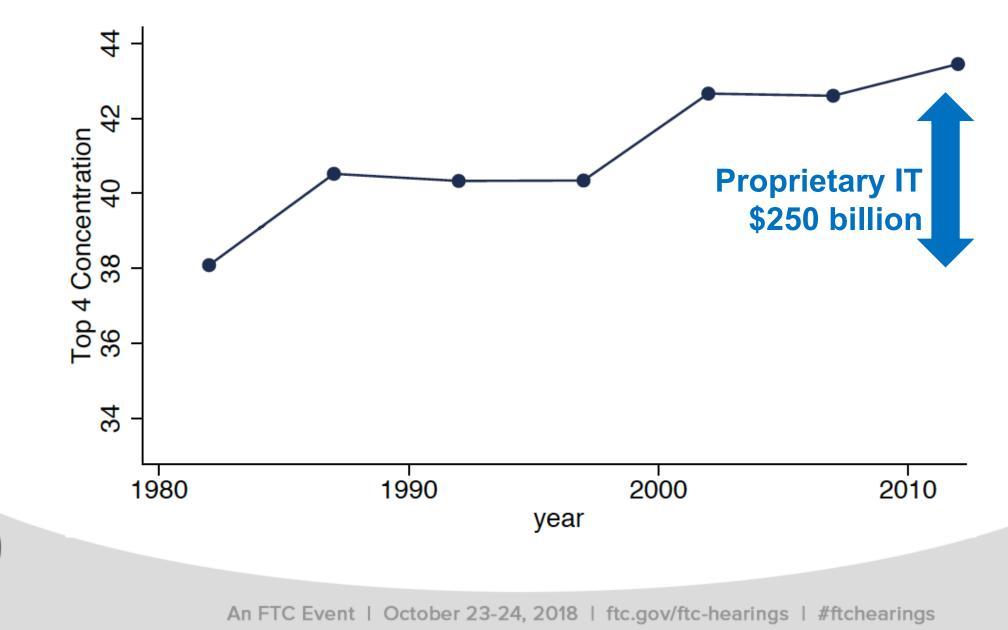
Boston University School of Law

Rising Industry Concentration



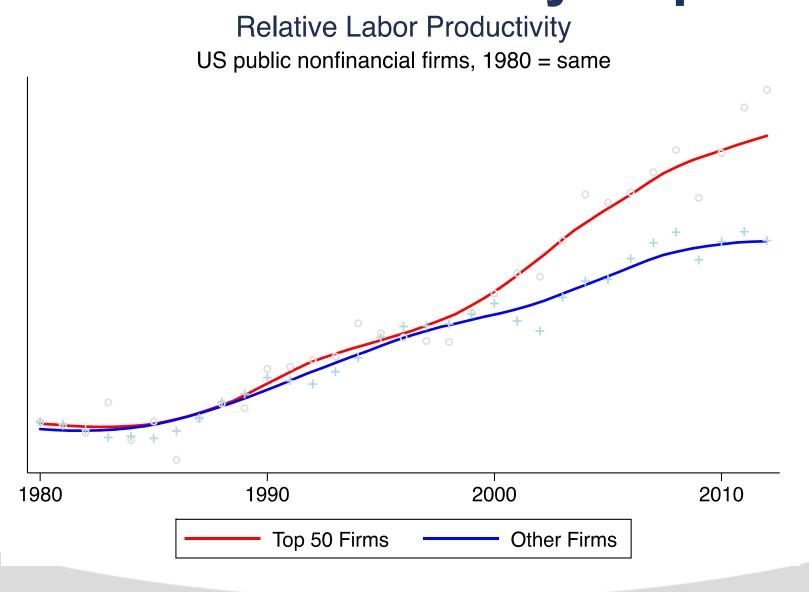
107

Rising Industry Concentration



108

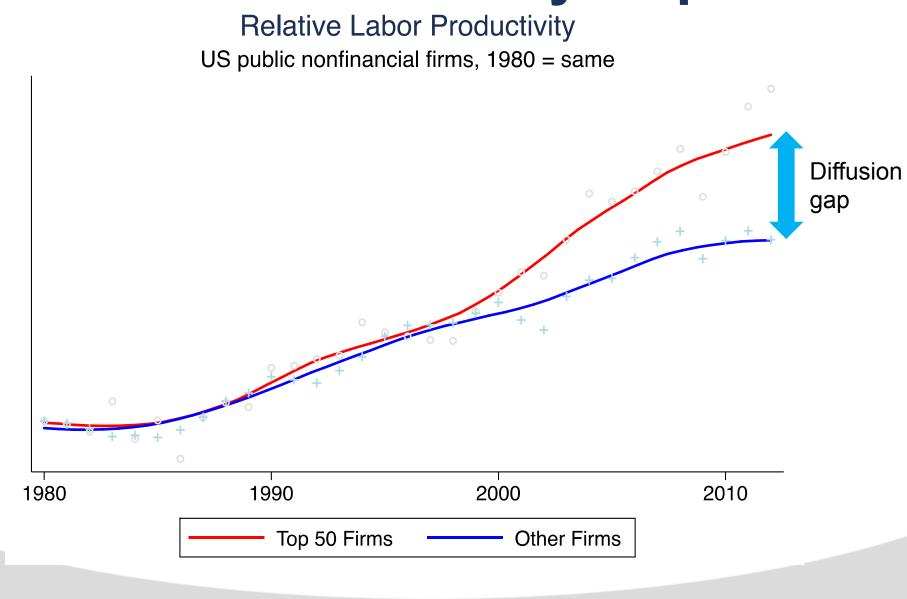
US Productivity Gap



An FTC Event | October 23-24, 2018 | ftc.gov/ftc-hearings | #ftchearings

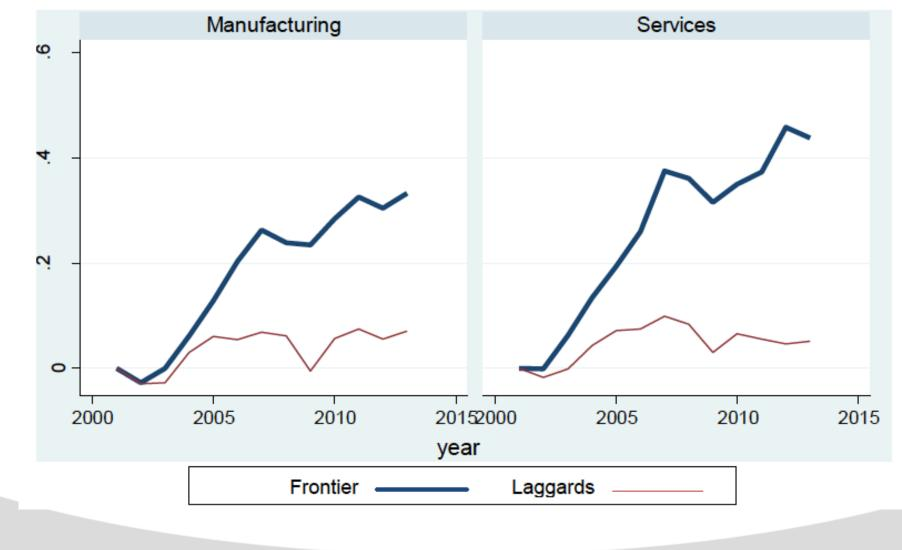
109

US Productivity Gap



Global Productivity Gap

Labour productivity: value added per worker (2001-2013)



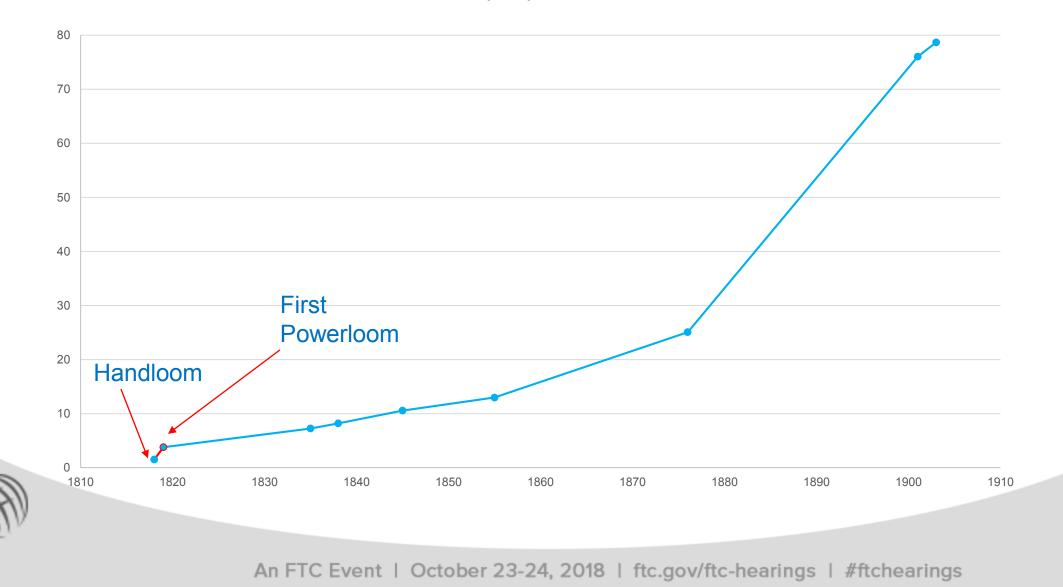
Initial innovation: powerloom

Output per Hour



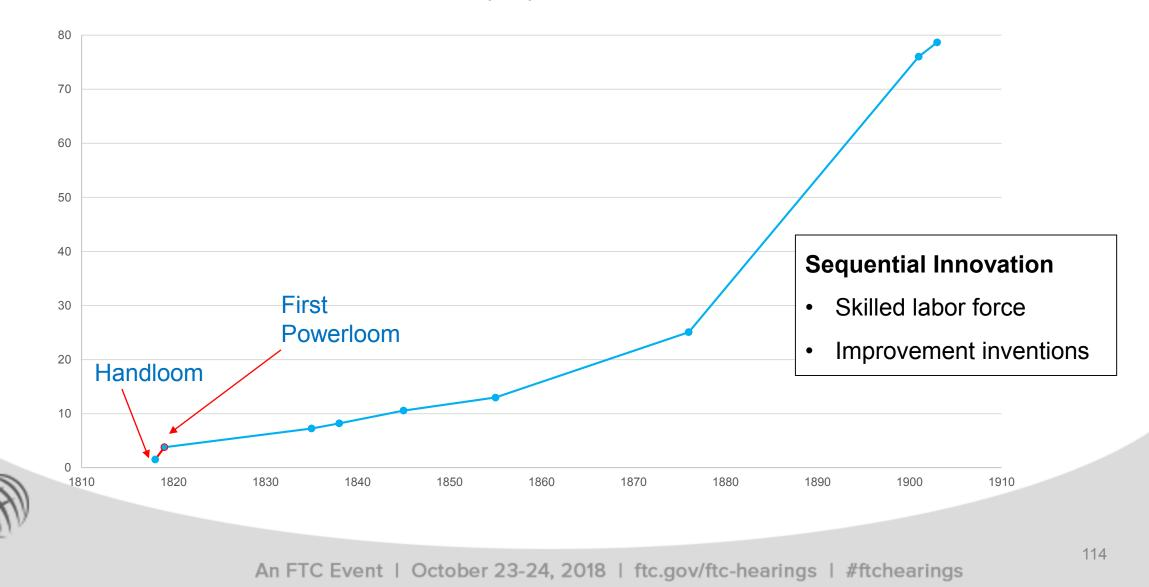
Sequential Innovation: Powerloom

Output per Hour



Sequential Innovation: Powerloom

Output per Hour



Policy

- IP balance
 - Innovation incentives
 - Diffusion

- Balance lost
 - Innovation incentives strong
 - But diffusion less
 - LESS optimal balance since 2000





Policy NOT the only factor, but...

- Patents, especially software
 - Reduce sequential innovation in SW
 - (Galasso & Schankerman 2014)
 - PAE litigation reduces R&D
 - (Tucker 2016, Mezzanotti 2017, Cohen et al. 2018)



Policy NOT the only factor, but...

- Employee non-compete agreements
 - Reduce labor mobility
 - (Balasubramanian 2018, Marx et al. 2009, Fallick et al. 2006, Garmaise 2009)
 - Reduce entrepreneurship
 - (Samila & Sorenson 2011)



Policy NOT the only factor, but...

- Inevitable disclosure doctrine
 - Reduces labor mobility
 - (Png and Samila 2013)
 - Reduces innovation
 - (Contigiani et al. 2018)



Economic Perspectives on Innovation and IP Policy

Michael Frakes

Duke University School of Law

Hearings on Competition and Consumer Protection in the 21st Century An FTC Event | October 23-24, 2018 | ftc.gov/ftc-hearings | #ftchearings

119

Economic Perspectives on Innovation and IP Policy

Innovation and Non-Practicing Entities

Anne Layne-Farrar Charles River Associates

Hearings on Competition and Consumer Protection in the 21st Century An FTC Event | October 23-24, 2018 | ftc.gov/ftc-hearings | #ftchearings

Patent "Privateers"

- Relatively new form of Patent Assertion Entity (PAE)
 - Less pejorative name is "hybrid PAE"
 - Retain "back end" financial sharing with patent assignor
- Not covered in the 2016 FTC Study





Claim: Hybrid PAEs Impose Innovation Tax

- Theory that privateers target practicing entities' rivals
 - Raising rivals costs
 - Acquire and assert low quality patents for nuisance value
- No empirical work testing this theory till now
 - Coauthored work, first round forthcoming in *Journal of Empirical Legal Studies*



Our Findings (Thus Far)

- Patent Quality:
 - Forward citations, # claims, "originality", and "generality" all higher than avg. for privateer-held patents
 - Privateer higher than non-litigated patents and often higher than other PAEs
- Odds of patent being held by a privateer
 - Higher for patents with higher quality measures, broader scope
- Odds of patent being litigated
 - Higher for patents held by privateer, higher quality measures, broader scope
- Litigation timing
 - Privateer patents experience first litigation later than others
 - Investigating whether due to time till reassignment or delays in litigating



Economic Perspectives on Innovation and IP Policy

Panel Discussion:

James Bessen, Richard J. Gilbert, Michael Frakes, Anne Layne-Farrar

Moderators: Jay Ezrielev & Julie Carlson

Hearings on Competition and Consumer Protection in the 21st Century An FTC Event | October 23-24, 2018 | ftc.gov/ftc-hearings | #ftchearings

Closing Remarks

Rebecca Kelly Slaughter Federal Trade Commission

Hearings on Competition and Consumer Protection in the 21st Century An FTC Event | October 23-24, 2018 | ftc.gov/ftc-hearings | #ftchearings

125

Thank You

Hearing #5: November 1

Hearings on Competition and Consumer Protection in the 21st Century An FTC Event | October 23-24, 2018 | ftc.gov/ftc-hearings | #ftchearings